

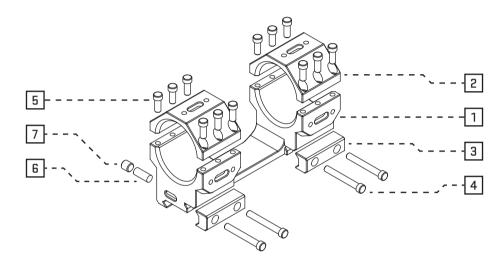
SCOPE MOUN⁻

SAFETY FIRST

ALWAYS KEEP THE GUN POINTED IN A SAFE DIRECTION ALWAYS KEEP YOUR FINGER OFF THE TRIGGER UNTIL READY TO SHOOT ALWAYS KEEP THE GUN UNLOADED UNTIL READY TO USE

ADVERSUS™ SCOPE MOUNT

PRODUCT MANUAL



PARTS LIST

- MOUNT BASE CAP × 2
- CLAMP
- M4×30 T15 SCREW
- M4×10 T15 SCREW × 12
- 6 VIAI
- M6 GRUB SCREW

RECUIRED TOOLS

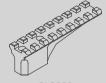




RELATED PRODUCTS



SL0001 SCOPELINK™ RAIL H1 - 15MM



SCOPELINK™ RAIL H2 - 25MM

MAJOR FEATURES

STRADA DEGLI ANGARIARI. 25

- Six different accessory interfaces via Adversus ScopeLink™ system (FIG.A)
- CNC machined from single 7075-T651 aluminium billets
- Hardcoat anodizing / MIL-A-8625 Type III

INSTALLATION INSTRUCTIONS

- 1. Properly place the mount base on the rail and slide it toward the muzzle until recoil lugs stop against the teeth (FIG.B).
- 2. While keeping the base in position, attach the clamps with M4×30 T15 screws applying a slight torque. Make sure the clamps are correctly oriented, with the smaller chamfer upward.
- 3. According to the intended application, tighten the clamping screws to the following torque value range:
 - 3.5 5Nm [31 44.2 in-lb] (never exceed).
- 4. Place the scope into the mount then attach the caps and start M4×10 T15 screws into the base as shown (FIG.C).
- 5. Check for a comfortable eye relief and level the scope.
- 6. Make sure the gaps on either side of the clamp are kept even (FIG.D) then tighten the caps to the final torque value suggested by the scope manufacturer, never exceed 3Nm [26.5 in-lb].

ACCESSORY INSTALLATION INSTRUCTIONS

- 1. Properly place the ScopeLink™ accessory in the selected interface. Note that the fit allows a slight alignment adjustment.
- 2. Tighten the M4×10 T15 screws to a max torque value of 2.5Nm [22 in-lb].

ATTENTION

NEVER APPLY THREADLOCKER TO THE SCREWS PERIODICALLY CHECK SCREWS TIGHTENING

AUDERE SRL THANKS FOR YOUR PURCHASE

VISIT US AT

FIGURE A



FIGURE B

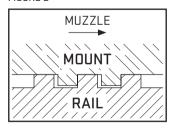


FIGURE C

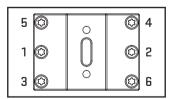
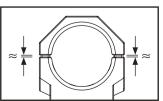


FIGURE D











TEL +378.0549.963180

WWW.AUDERE.SM